Henson Scout Reservation

A Nationally Accredited Scouts BSA Resident Camp



Scouts BSA Summer Camp Leader
Guide 2021



Letter From the Director

Welcome Scouts and Scouters.

It is with great pleasure that I welcome you to the Henson Family. You have made an excellent choice for your unit's summer camp adventure. The Henson Summer Camp Staff, Del-Mar-Va Council Volunteers and Staff, and I take great pride in treating units that camp with us like family. We will go above and beyond to ensure you have a great experience!

You will notice a minimal amount of content in this guide with regards to Covid-19 protocols and procedures. That is done by design as C19 restrictions are constantly evolving. We fully anticipate operating Summer Resident Camp this year in a fashion that is as close to a traditional Summer Camp as you can expect. We are currently working with other Maryland Camp professionals and the State Health Department to map out what these protocols and restrictions will look like. Updates will be relayed to Units registered to attend camp as they become available.

If there is anything I can do to assist you in preparing for summer camp, please feel free to reach out to me at ryanteat@dmvc.org. I look forward to working with you and your unit to provide your Scouts with a summer camp that will leave them with great memories for the rest of their lives!

Yours in Scouting,

Ryan Teat Summer Camp Director Henson Scout Reservation



P.S.- Like us on Facebook for up-to-date news, pictures, and announcements!

Summer Camp Program

Henson Scout Reservation 5700 Nanticoke Rd.

Rhodesdale, MD 21659

Phone: (410) 202-0053

Email: hsr@delmarvacouncil.org

Summer Camp Director

Ryan Teat

Cell: (410) 829-3024

Email: ryanteat@delmarvacouncil.org

Camp Reservations & Payments

Del-Mar-Va Council Camping Services 1910 Baden Powell Way Dover, DE 19904

Phone: (302) 622-3300 ext. 127

Email: camping@delmarvacouncil.org



Guide Contents

Pre-Camp Information

Page 1- Camp Goals Page 2- New for 2021!

Page 3- Fees and Payments

Page 4- Campsite Reservations

Page 5- 2022 Reservations and Refund Policy

Program Information

Page 6- Overview and Aquatics

Page 7- Aquatics

Page 10- Shooting Sports

Page 12- Outdoor Skills

Page 13- Craftsmanship

& Fishing

Page 14- Climbing

& Metalworking

Page 15- Nature

Page 16- Ecology

Page 17- Handicrafts

Page 18- Visual Arts

Page 19- NanTECHoke

Page 20- Eagle Base

Camp

Page 21- Brownsea (1st

Year Campers)

Page 22- Extra

Opportunities

Page 23- Adult Leader Trainings

Living at Camp

Page 24 General Camp Info Page 26 Trading Post & Custom T-shirts Page 27- Check-in Day

Camp Policies

Pages 28 & 29

Dining and Commissary

Page 30- General Info

Health and Safety

Pages 31 & 32

Emergency Procedures

Pages 33-38

Page 38- Emergency Contacts

Online Support

Page 39

Appendix

Family Fact Sheet
Camp Map
What to Bring Checklist
Swim Classification Roster
Permission to Use Internet
Pistol Program Permission Form
FAQ

Merit Badge Schedule Merit Badge Pre-Regs



Goal for Participants:

It is the goal of Henson Scout Reservation to provide a program that contributes to the development of citizenship, character development, and personal fitness in Scouts, leaders, staff, and visitors.

As a result of participation in the program at Henson Scout Reservation, Scouts, leaders, staff, and visitors will be able to participate in the Scouting program and demonstrate behaviors associated with the aims of the Scouting program.

Some examples of the desired behavior outcomes include:

Citizenship- Scouts, leaders, staff, and visitors demonstrate respect for our nation by participating in daily flag ceremonies in the morning and at night.

Scouts, leaders, staff and visitors may also demonstrate citizenship by maintaining a clean campsite or performing a service project to benefit others.

Character Development- Scouts, leaders, staff, and visitors have opportunities to participate in a rigorous outdoor program that challenges them to act as part of a team in the accomplishment of a community goal, or as an individual in learning and demonstrating new skills. An example may be a Scout learns to safely climb and repel from the camp climbing tower for the first time.

Personal Fitness- Scouts, leaders, staff, and visitors are encouraged to participate in a physical outdoor program that promotes an active, healthy lifestyle. Scouts, leaders, staff, and visitors are also encouraged to develop, and practice habits associated with healthy, fulfilled living, including pursuit of the faith practices of their choosing.

Examples could include: Scouts choosing to eat a salad during meal time as a healthy choice to supplement the camp menu; Scouts and leaders holding a daily prayer in their campsite.












BSA Standup Paddleboarding- Stand Up Paddleboarding (SUP) has quickly become one of the most popular aquatic activities around! While not a merit badge, for the first time ever at HSR, scouts will have the opportunity to earn the BSA SUP Award. This program will test scouts physically and mentally as they work to complete all the requirements. Must be a swimmer to participate.



New Merit Badges- In

2021 HSR will be offering four new merit badges, all of which have never been

offered during summer camp before. The new merit badges are Electronics/Electricity,

Animation, and American Business.



Page 2- New for 2021!

ALL INCLUSIVE CAMPER FEES

"ALL INCLUSIVE" means that here at Henson you do not pay extra for any of the following, they are included in your general camp fee: Basketry Kits, Leather Crafts, Rifle Ammunition, Shotgun Ammunition, Ice for your Cooler, Motorboat Fuel, Climbing Wall Time, Second Helpings in the Dining Hall, Coffee & Tea for thirsty leaders, WIFI access, the best sunsets in the world, all the fun and excitement you can bear, and much, much more!!!

Camper Fees

	Discount	Full
Dining Hall	\$460	\$485
Troop Commissa	ry \$410	\$435
Provisional	\$460	\$485
Encore	\$410	\$435

Adult Leader Fees

The charge for adult camp leaders is \$150. Units may be eligible for free leaders based on the following scale:

Youth Attending	Free Leaders
	·
10 to 19 Youth	2
20 to 29 Youth	3
30 to 39 Youth	4
40 to 49 Youth	5
50 to 59 Youth	6

Payment Dates

February 1st- \$50 per Scout Deposit is due May 1st- Fee balance paid in full to receive discounted fee

Page 3- Fees and Payments



All units should have made reservations by visiting www.dmvc.org and signing up for their desired week of summer camp. A \$200 non-refundable deposit is required to guarantee your reservation. However, that deposit does not necessarily guarantee your campsite. Every effort will be made to place your unit in the requested campsite.

If your unit does not fill that site's capacity, HSR reserves the right to place another unit in the site.

Additionally, if the unit is too large for the campsite requested, HSR may move you to different site with a capacity better suited to your unit's needs.

Campsites and Typical Capacities

Malahorn	20		Taguanni*	20
Chicone	24		Toquanni*	30
			Wiwash*	30
Sandah	36		Winicaco*	40
Singaree	24			. •
Small Homony	24		Algonquin*	36
•			Ashquash*	24
Tamaran	18	1		

Pakamee

Kiowa

Tiawco

Tranquakin

20

40

40

20

*These campsites are currently outfitted with electricity.

There are two electrical outlets dedicated for each tent and can be used to charge devices, for fans, or for medical equipment.

Page 4- Campsite Reservations

Refund Policy

Partial refunds for Scouts not attending camp will be given only if the unit notifies Camping Services, in writing, at least two weeks prior to the unit's scheduled arrival date at camp. There will be no refund for cancellations within two weeks of camp attendance, except for medical reasons. A doctor's note must be sent no later than the completion of the unit's week at camp.

The \$50 non-refundable registration fee will not be returned. After June 1, contractual fees increase the non-refundable amount to \$100 regardless of the reason for cancellation. Any refunds will be made to the unit after the close of the summer camping season. It is the unit's responsibility to be sure that all parents are aware of the refund policy.

All refund requests are handled at the Del- Mar-Va Council Outdoor Programs Service Center in Dover, DE. Refund requests and notifications may be mailed to:

> Del Mar Va Council Outdoor Programs 1910 Baden Powell Way Dover, DE 19904

Please refer to your registration receipt for another copy of the council refund policy.

2022 Reservations

The best way to guarantee space at HSR for the 2022 camping season is to make your reservation as soon as you arrive in camp for 2021! Units may pay the \$200 non-refundable deposit as early as check in.

Units attending HSR in 2021 have the first right to their campsite during that session of 2022 summer camp (e.g. Week 1, Week 2, etc.) until September 1, 2021. After September 1, the site will become available to any unit, and will be filled on a first-come, first-served basis. Don't delay! Sign up for 2022 as soon as you arrive!

Page 5- Refunds and Reservations

"IF IT HAPPENS AT CAMP- IT'S PROGRAM!"

Del-Mar-Va Council and the staff of Henson Scout Reservation take great pride in having excellent facilities, outstanding food, and program that is notable for its variety and quality.

Our staff is trained by graduates of the National Camping School of the Boy Scouts of America to provide a vigorous, thorough program of merit badges and activities to engage Scouts in active learning. Staff are expected to help each Scout learn while doing the tasks, skills, and tests prescribed by the various badges and activities of the Scouts B.S.A. program.

In this section you will find an overview of our programs by area. You will find the merit badge requirements that must be completed by Scouts prior to camp in the back of this Leader Guide.

Also, you will find the suggested program progression for Scouts, from First Year Campers who have just joined a troop to older Scouts who are well on their trail to Eagle as part of the Appendix documents.



AQUATICS POOL



One of our two aquatics program areas, the 148,000 gallon HSR swimming pool provides opportunities for Scouts to learn to swim, improve their swimming skill, earn merit badges, and just have some good ol' fun in the water with their friends. At HSR, the pool is the only approved swimming area.



Page 6- Program Overview & Aquatics

AQUATICS CONTINUED



Swimming- One of the most important merit badges a Scout could earn, Swimming merit badge teaches scouts some of the finer techniques of swimming, but also skills that can potentially save a Scout's own life. Scouts must be able to pass the Swimmer's test prior to working on the badge. Scouts who are unable to meet the qualifications for Swimmer will be transferred to Instructional Swim to improve their swimming ability.



Instructional Swim- A program offered to any Scouts and adults interested in increasing their proficiency in swimming. Instructional Swim is offered during every session that Swimming merit badge is offered.

Lifesaving- Lifesaving teaches Scouts skills they could use to save someone's life. This merit badge requires Scouts to have earned Swimming Merit Badge and be proficient in swimming strokes. This class will test its participants' physical limits, while teaching them valuable skills. Please note that the requirements were revised Jan. 1, 2021.

WATERFRONT

HSR's location along the shores of the Marshyhope Creek provides an ideal location for Scouts to participate in a wide variety of boating activities.

The following rules are always in effect at the Waterfront. Please set an example for Scouts by following these rules:

- 1) Permission must be given to enter and leave the Waterfront.
- 2) A Personal Flotation Device (PFD) must be worn at all times in a boat or on the dock.
 - 3) Closed-Toed Shoes must be worn at all times. (Aquasocks are not permissible)
 - 4) You must have a buddy tag to enter the Waterfront area.







Page 7- Aquatics

Canoeing- Long a staple of the Scouting program, Canoeing merit badge helps Scouts learn skills to safely paddle and navigate a canoe. Scouts will also learn how to perform rescues in canoes.



Watersports- Watersports are a challenge for Scouts of all ages. Scouts will learn how to water ski, slalom ski, wakeboard, and/or knee board. This course is difficult and is limited in size due to Coast Guard regulations on the number of individuals on a motorboat.





Motorboating- Scouts have the chance to learn how to safely drive a motorboat. HSR's fleet of powered boats includes a 20' and a 17' Key West open bows, and a 24' Starcraft pontoon boat. Scouts must have at least Canoeing or Kayaking merit badges prior to enrolling. Scouts will also need to arrive at camp with their state's boat operator's license. The Maryland Boater's License test will not be offered at camp.

Kayaking- Scouts can learn some of the finer points of Kayaking on our extensive Marshyhope Creek waterfront. It is suggested that Scouts should have completed the Canoeing Merit Badge prior to enrollment in Kayaking, to ensure some experience in a small paddle-craft type boat.





Page 8- Aquatics

BSA Stand Up Paddle Boarding- Stand Up

Paddleboarding (SUP) has quickly become one of the most popular aquatic activities around! For the first time ever at HSR, scouts will have the opportunity to earn the BSA SUP Award. This is not a merit badge. This program will test scouts physically and mentally as they work to complete all the requirements. Must be a swimmer to participate!



Mile Swim- Scouts test their endurance by swimming a mile in our pool. Participants will spend the week training and learn about long distance swimming before finally attempting the 1-mile long swim on Friday. For the first time ever, this program will take place during 4th period and must be signed up for prior to camp. It will no longer be offered in the evening.







Page 9- Aquatics

SHOOTING SPORTS

Archery- Scouts will learn how to safely nock, aim, and release arrows. Scouts need to have sufficient strength to hold, aim, and release an arrow with control.

BSA Pistol Program- The pistol program is offered as a week long course. Participants will complete the FIRST Steps program and spend lots of time learning how to properly handle and fire a .22 caliber handgun. Youth participating in the program must be at least 14 years of age. Adult leaders will be able to participate if space allows. All participants must complete the permission form available in the back of this guide.

Rifle- Rifle is one of Henson's most popular and challenging merit badges. HSR's Shooting Sports Staff prides itself on teaching scouts how to shoot safely. HSR has 2 eight-station rifle ranges with shooting benches to give Scouts plenty of shooting time, and enable Rifle merit badge instruction throughout the day.

Shotgun- Our Shooting Sports staff loves to shoot shotgun, and you can hear the shots ring out across the northern end of camp! The staff is excited to help Scouts and leaders discover the fun and excitement of Shotgun shooting- for both safety and enjoyment. Scoutmasters should note HSR is equipped with 12-gauge shotguns, which may be challenging to younger, smaller Scouts. While younger Scouts may struggle, Scouts 13 and older often find success in



SHOOTING SPORTS

PERSONAL FIREARMS POLICY

Adults and scouts are able to bring their personal firearms to use during their stay. The Personal Firearms Policy must be followed, and all firearms must meet the specifications for use at camp.

- 1) All Firearms are to be brought to the Camp Director at Check-In. The Camp Director will inform the Shooting Sports Director who will transport and secure the firearms at the proper Shooting Sports Range.
- 2) Rifles must be bolt-action, .22 caliber, and capable of being loaded 1 shot at a time. Tube-type magazines and clips may not be used. Semi-automatic rifles are prohibited.
 - 3) Shotguns must be 12 gauge and capable of being loaded 1 round at a time.
 - 4) Bows may not have a pull strength of greater than 25 pounds. Crossbows are prohibited.
 - 5) Ammunition may not be brought to camp. Any ammunition found will be confiscated.









Camping- One of the Eagle required merit badges, Camping teaches skills necessary for staying outdoors.

First Aid- Scouts on the trail to Eagle are required to earn this badge that can also give them skills to save lives.

Orienteering- Orienteering merit badge teaches Scouts the fundamentals of using a map, compass, and even GPS units. Scouts also get to participate in a Geocaching adventure!





Wilderness Survival- If Camping teaches Scouts the skills to stay outdoors when a plan comes together, Wilderness Survival enhances Scouts' skills to thrive outdoors when things don't go as planned. This merit badge requires Scouts to participate in an overnight experience on Thursday night to give Scouts the opportunity to apply skills learned throughout the week.

Emergency Preparedness/Search and Rescue-


These badges deal with scenarios and how to react to them above and beyond a typical first aid situation. Search and Rescue gives Scouts the opportunity to learn skills to assist in the search for an individual, but also reviews skills to reduce the likelihood of a Scout becoming the object of a search.

CRAFTSMANSHIP



Welding- Scouts will learn the basic terminology, safety precautions, and techniques that are used by welders. Each scout will complete their own welding projects and get to take them home at the end of the week! Scouts are required to wear boots, long sleeve shirts, and pants made from natural fibers. All other safety equipment is provided. *We suggest that scouts are at least 13 years of age before participating in this merit badge.

New location! This Summer, Welding will take place in the Longhouse, near the Yurts.



FISHING

Fishing- Expert and novice fisherman alike can learn how to catch fish on the Marshyhope Creek or in our stocked Bass Pond. This merit badge includes learning how to clean and cook fish!



Fly Fishing- A unique way of catching fish, fly fishing requires observation, patience, and coordination. Scouts also learn how to and get to experience making their own flies.

*Scouts are welcome to bring their own fishing gear if desired. Otherwise, we provide everything a scout will need to complete either badge!



Page 13- Craftsmanship & Fishing



Climbing- Scouts learn climbing, belaying, and repelling techniques on our unique climbing tower that offers multiple climbing approaches. Tennis shoes and sportswear are recommended.

Scouts must be 13 years old in order to participate.

Scouts of any age can sign-up for one of awesome late-night programs, night-climb, where glow sticks and headlamps are used to climb!

METALWORKING

Metalworking (Blacksmithing)- Scouts will use a charcoalfired blacksmith forge while learning skills and techniques used in the age-old art of blacksmithing. During the week, Scouts will craft projects from iron and their best efforts that will make amazing keepsakes.

We recommend that scouts are at least 13 years of age before taking this badge. Scouts must wear boots, pants, and a long sleeve shirt made from natural materials.







Page 14- Climbing & Metalworking

At HSR, we separate badges that are great for younger Scouts (Nature), from those requiring more advanced skills and maturity (Ecology). Scoutmasters should counsel their Scouts and review the requirements thoroughly to encourage Scouts to enroll in badges best suited for their age and ability.

NATURE



Fish and Wildlife Management-Scouts will learn the management of nature's resources and the impacts that fish and wildlife have on ecosystems.



Reptile and Amphibian Study/Mammal Study-These badges are definitely not for Scouts that don't like slimy, scaly, or hairy things! These badges include observing animals in their natural environment and learning how they survive and interact with each other.

Brownsea Nature- This merit
badge covers a wide range of topics and is a
great first merit badge for Scouts.
Scouts enrolled in the Brownsea Program are
automatically enrolled in this
merit badge as part of their program.



Nature/Animal Science- For Scouts
who are interested in
taking a more in-depth look into the lives
of animals and how we as humans utilize
them, this is a great opportunity! If the
prerequisites are done prior to
camp Scouts will earn both merit badges
at camp!

Weather- Perhaps one of your scouts is a meteorologist in the making! This badge has Scouts study what causes different types of weather to occur and the effects those trends can have on the environment and our communities.

Page 15- Nature & Ecology

ECOLOGY


Archaeology-

Archaeology Merit Badge will allow students to dig deep into the past as they learn how real archaeologists use clues to discover things from the past. This hands-on badge will have Scouts learning about parts of the earth and how they relate to different time periods.



Environmental Science-

The premiere Ecology and Conservation badge offered in the BSA program, this Eagle required badge is a must for all Scouts. It is recommended that participants be mature and possess reading and writing skills on at least a 9th grade level.





Chemistry-

This badge is designed to teach about the elements and what happens when they interact. Scouts will review the Periodic Table of Elements, perform exciting experiments, and investigate the results.



Forestry/Soil and Water Conservation-

Scouts will learn
about forestry management, tree
identification, and leaf identification.
Scouts explore HSR's Tree Farm and
undeveloped areas to look at the different
deciduous and coniferous trees on
the reservation.



Page 16- Ecology



Remember, all supplies are included in your camp fee!

Art/Painting-

Scouts will have the chance to draw and paint at their leisure. Staff provides techniques and tips, but Scouts have a lot of autonomy with this badge. With the addition of Painting MB to this class Scouts will get to learn about the practical uses of painting and different career opportunities in the industry.

Pottery-

Scouts can create a pot and glaze it using our pottery wheels and kiln. Scouts get to take their creations home as a memento of a unique experience.



Basketry/Leatherwork-

Scouts will be challenged by weaving baskets. Staff is on hand to help Scouts with tried and true techniques. Basket kits are free to merit badge students. Scouts will make gadgets, wallets, and belts using leather and tools.

Indian Lore-

Scouts get the opportunity to learn about
Native American cultures
including crafts and games. Class may
include discussions with local Native
American tribesmen.

Woodcarving-

Scouts will learn how to safely make carvings and reliefs. Scouts must earn and present their Totin' Chip Card prior to beginning work on this badge.

Graphic Arts-

This merit badge will allow Scouts to use computers to explore graphic design programs. Scouts will learn standard techniques for graphic design and have the opportunity to complete a screen-printing project.



Page 17- Handicrafts

VISUAL ARTS

Animation-

Perhaps the next Walt Disney is a part of your unit?! Scouts will learn how Disney used certain techniques to create some of the most famous animations of all time!

Photography-

Take pictures all over camp using our Canon digital cameras. Your Scouts' pictures could be in next year's Leader's Guide or featured on Facebook. Scouts may bring their own cameras to camp. Scoutmasters are encouraged to ensure that personal photography equipment is secured when not in use.

Moviemaking-

Eagle Scout and Academy Award winner
Stephen Spielberg spearheaded the effort
to create the original
Cinematography merit badge. This merit
badge was renamed in 2015. Scouts
create and edit videos. Who knows?
Maybe the next Spielberg is
in your troop!





Page 18- Visual Arts

NANTECHOKE



Game Design-

Scouts can learn techniques and skills used to develop exciting and fun games for all sorts of audiences and played through a variety of mediums. Scouts will get the chance to play and compete in different games such as GaGa ball, chess, checkers, and even video games on one of our Xbox One systems.

Robotics-

Scouts can explore the field of Robotics and learn the steps to building a robot capable of accomplishing simple tasks. At HSR we utilize the LEGO Mindstorm Robotics Kits which require Scouts to work cooperatively to build the robot and program it!

Digital Technology-

Scouts will get to spend a lot of time on the computers in our computer lab as they learn about all the amazing things technology has to offer us! This badge delves briefly into subjects such as using a web browser, developing spreadsheets, and using graphics when creating a web page or document. Scouts must have a current Cyber Chip card in order to take this badge.

Electronics/Electricity-

Scouts will be introduced to the world behind the scenes of their favorite devices as they learn about what makes electronics work. This hands on experience will include learning how to solder which is the process used to permanently connect electronic components. Scouts will earn both merit badges in this single period class!



EAGLE BASE CAMP

Scouts who are 13 and older, have completed the 8th grade, or have earned the rank of 1st Class can participate in the

merit badge offerings of Eagle Base Camp. Scouts are expected to engage in stimulating conversation, research topics, and write thorough reports.



American Business-

Earning the American Business merit badge can help Scouts learn practical business skills that will be useful throughout life. Learning how businesses function will help them understand society and uncover a number of career options.

Citizenship in the World-

Scouts examine the role of themselves and world institutions in maintaining peace and prosperity on the planet.

Personal Management-

Scouts will learn how to manage their funds and make wise financial choices. This badge also gives scouts the opportunity to learn how the stock market, banks, and other financial institutions operate.

Citizenship in the Nation-

Scouts learn the role of a good citizen on the national level. Scouts will take on a current national issue and write their local elected official regarding their opinion.

Communications-

The art of verbal and non-verbal signals, symbols and gestures are covered in this course.

Scouts speak in front of their peers and carry on civil debates.





Page 20- Eagle Base Camp

BROWNSEA

HSR'S 1ST YEAR CAMPER PROGRAM

Brownsea is intended for first year campers who are working toward earning Tenderfoot, Second Class, and First Class. A Scout that has already earned the rank of First Class would be better suited enrolling in a complete merit badge schedule, even if this is their first year at summer camp.

New Scouts work on requirements for Tenderfoot through First Class ranks simultaneously. Scouts are assigned to either the morning or afternoon Brownsea session, and they will attend the assigned session throughout the week. Campers in the program also are enrolled in Swimming merit badge or Instructional Swim and Nature merit badges as part of the program. Their merit badge classes will take place the opposite half of the day when they are not in Brownsea.

Each unit enrolling Scouts in the Brownsea program is expected to send at least 1 leader per 8 Scouts to the program. The unit leader accompanying the Scouts to Brownsea will be responsible for testing and signing the requirements covered in the program daily. Scouts attending Brownsea should review and be tested by their unit to ensure mastery of the requirement, prior to the unit signing off on the requirement. A list of requirements covered will be provided to the unit leaders at the end of the week.

Brownsea Scouts should come prepared each day with a water bottle, their Scout Handbook, bug spray, sunscreen, and a pocket knife.



Page 21- Brownsea

100% NANTICCKE CAMPER

Scouts and leaders are encouraged to visit all of the areas of camp and experience a wide variety of activities. Scouts may obtain a coupon book in which to collect initials by completing various activities. Upon your arrival at camp, seek out the Program Director for more details!







NANTICOKE TRAILBLAZER

Scouts and leaders are encouraged to use and help care for the trail system of HSR. By enrolling with the Program Director each Scout or Scouter will be issued a Nanticoke Trailblazers pocket patch and leather strap. As each camper hikes the 5 colored trails, they are awarded a pair of color-corresponding beads for each trail completed. They also earn a yellow bead for camping in an outpost site. Once all beads are earned, and the camper has worked for a minimum of 12 hours on a Trailblazer work crew, they are eligible to receive and proudly wear the Nanticoke Trailblazer belt buckle. Since we have over 20 miles of trails, this program can be completed over multiple summers or even during the winter short-term season.

Page 22- Extra Opportunities

ADULT LEADER TRAININGS

Level 1 Climbing Instructor-

Adult leaders will learn the skills and safety requirements needed to run a climbing program for scouts. This course will be Monday through Friday during 3rd period and will take place at the climbing tower. Additional time at the tower throughout the week is needed to complete the training.

Safety Afloat-

Leaders learn about leading a boating trip. Once completed, leaders can "rent" our canoes and kayaks for a Troop trip- maybe an overnight adventure or exploring some of the southwestern outposts on camp.

Safe Swim Defense-

This training will provide you with the working knowledge required to set up and facilitate a safe swimming event for your unit. This course does not certify you as a lifeguard.

Trek On Safely-

Leaders learn about leading a troop hiking trip.

Leave No Trace-

The future of Scouting is being developed around the principles of Leave No Trace.

Leaders who complete this training can share these principles and incorporate them on future troop camping trip.

In addition to the courses above, we offer a variety of training opportunities on an as needed basis. These courses take place in the evenings throughout the week and may include:

Position Specific Training
Charter Organization Rep Training
Youth Protection Training





Page 23- Adult Leader Trainings

LIVING AT CAMP

CAMPSITE

During check-in, your troop is responsible for conducting a check-in inventory to ensure that everything is present in your campsite. If something is missing, please ask that it be replaced. Be sure to check all equipment CAREFULLY before you sign the campsite inventory form. Note any damage that may exist when you move in. If the camp cannot replace the item, make note of it on your inventory form. Your unit is responsible for the items on the inventory. Lost or damaged equipment will be charged to your unit at the end of the camp session.

LATRINE

Please note, latrines are for human waste only and are designed only for that purpose. Each campsite has a private latrine or shares a latrine with an adjoining site. Troop sites that share a latrine should develop a duty roster to manage latrine cleaning duties.

GARBAGE AND RECYCLING

Garbage disposal and recycling facilities are available behind the Administration Building. There is a dumpster for trash and non-recyclable materials, and a dumpster for recyclables. Please monitor your Scouts to ensure that they are properly sorting recyclables and trash. Cardboard, paperboard, aluminum cans, bottles, and plastic bottles are all recyclable. When full, recycle bins should be carried and emptied- no bags are used for recycling. However, bags should be used for trash and trash bags should be removed from the bin and brought to the dumpster when full. For more detailed information or instructions, please discuss recycling with your Camp Commissioner or Ranger.

CAMPSITE DUTIES

The unit leader and SPL are responsible for maintaining the safety and cleanliness of the campsite and latrine area. A Duty Roster should be posted to divide the responsibility for campsite facilities equitable among troop and patrol members. In situations where 2 or more troops share a campsite, leaders from all units should work to develop the Duty Roster to divide responsibility among the troops in that site.

PERSONAL ITEMS

Neither Henson Scout Reservation nor Del-Mar-Va Council are responsible for personal items. All valuables should be adequately secured or left at home. Lost and Found items are located at the Administration Building.

Page 24- Living at Camp

LIVING AT CAMP

TROOP CONDUCT

The Scoutmaster of the unit is in charge of the troop at ALL times and is responsible for the conduct and discipline of Scouts. All activities engaged in by Scouts and leaders should be strictly in accordance with the Scout Oath and Law, and the policies of the BSA.

Encourage your unit to set an example by exhibiting good manners, fellowship, sportsmanship, and cleanliness.

PATROLS

Troops are encouraged to use the Patrol Method as part of their Scouting program. In the event "natural" patrols of the troop are unable to attend camp, leaders should organize camp patrols. Election of patrol leaders prior to camp and development of patrols for camp are suggested to ensure success of all patrols. Patrols are encouraged to bring flags and banners to all camp activities.

DRESS CODE

Units are encouraged to implement a daily Class B uniform for scouts to wear during activities. Please ensure that everyone at camp is dressed in a modest and appropriate manner. One-piece bathing suits are the approved swimwear for females at the pool or boatyard. Closed-toed shoes are required to be worn at all times in all areas of camp.

Class A uniforms are to be worn at each evening's flag ceremony and dinner.

GETTING IN TOUCH

Prior to camp, leaders should give contact information to parents, guardians, and family members to enable them to get in touch with Scouts and leaders at camp.

Each unit must pick up its own mail at the Administration Building daily.

Outgoing mail leaves at approximately 11 AM daily.

MAILING ADDRESS

Scout or Leader's Name Troop # (Campsite- if known) 5700 Nanticoke Rd Seaford, DE 19973



Page 25- Living at Camp

TRADING POST

The Trading Post carries many items including camping equipment, pamphlets, books, Scout merchandise, and gifts. In addition, toothpaste, soap, pencils, writing paper, postcards, craft supplies, gifts, and drinks are available.

If you're hungry, the Trading Post also has Pretzels, Popcorn, Funnel Cakes, and Slushies during open hours.

Trading Post hours vary daily and are posted on the TP doors.

Visa, Mastercard, Discover, Cash, and Checks are accepted for purchases. In 2019, the average Scout spent approximately \$50 in the Trading Post over the course of their week in camp.







ORDERING CUSTOM CAMP T-SHIRTS

Custom T-Shirts featuring a large 2021 design on the back and the HSR logo on the front left, along with your Troop's # and Home Town will be available for order on the Square Market website.

Registrants will receive a link when available.

T-shirt orders made at least 1 month prior to your camp arrival will be available for pick up on your check-in day at the Trading Post.

Page 26- Trading Post

CHECK-IN DAY

UPON ARRIVAL

Preliminary temperature checks will be done before campers exit their vehicles. Please note that we are discouraging carpooling because if any occupant of a vehicle has a fever, all occupants of that vehicle will not be admitted into camp. Individuals with a temperature greater than 100.4 F will be subject to additional testing and the possibility of being as to return home.

Once complete, the primary unit leader should proceed to the Administration Building to check in. At this time, campers will be confirmed and any fees due to camp will be payable. Once the roster and account are finalized, a staff member will be assigned to help your troop settle in to your campsite and conduct a tour of the camp facilities.

TYPICAL SCHEDULE

1:00 PM-4:30 PM Unit Check-In Camp Tour Campsite Set Up 5:00 PM Prepare for Dinner 6:05 PM Formation for Retreat Parade at Nanticoke Lodge 6:15 PM Chicken BBQ! 7:00 PM Merit Badge Midway 7:00 PM SPL Meeting in the Yurts 7:15 PM Leaders' Meeting in the Administration Building Proceed to Campfire Circle 8:45 PM 9:00 PM Opening Campfire 10:00 PM Return to Campsite

Lights Out

MEDICAL CHECK

As part of the check-in process, all Scouts and Scouters will turn in their medical form for review with one of our medical officers. Parts A, B, and C must be complete and have a certified and licensed health care providers signature from within the current calendar year. Scouts will also be asked C19 screening questions.

SWIM CHECK

Units who have not conducted a swim classification prior to arrival will be required to participate in a Swim Check. If your unit will need to participate in a Swim Check, please inform Scouts and leaders to pack their swim attire and towels near the top of their gear.



10:30 PM

CAMP POLICIES

SECURITY BRACELETS

All registered Scouts and leaders are required to wear an identification bracelet at all times. Bracelets are color coded by Swim Classification. Blue bracelets are for Swimmers; red for beginners; and white for non-swimmers. Bracelets will be checked each morning at breakfast and periodically during the week. The bracelet is an important part of the camp security system. Replacement bracelets can be obtained in the main office.

LEAVING CAMP

For their protection, campers may not leave camp without parental permission. Leaders should be aware of a scout's need to be out of camp, in advance, when possible.

Leaders should also know any person who is taking a Scout out of camp.

The procedures for leaving with anyone other than a parent or legal guardian must be followed. All campers leaving camp are required to check-out from the Administration Building.

VISITORS

Visitors are always welcome at camp; however in an effort to help with the mitigation of possible illness outbreaks, we are recommended that visitors are limited. All visitors must sign in at the camp office and obtain a green identification bracelet. They will also be subject to a temperature check and C19 screening. If meals are desired, the troop must make arrangements with the camp clerk 24 hours in advance and must pay for the visitor's meals.

BUDDY SYSTEM

All campers and adults must always use the Buddy System. A minimum of 2 individuals should always remain together. Leaders must adhere to Youth Protection Guidelines.

HIKING

Scouts should remain on marked trails and use the Buddy System at all times. Hikers must check-in at camp headquarters prior to hiking. Some areas of camp require extra attention. Parts of the trail system pass through potentially swampy areas. If hikers come across a spot that looks doubtful, the ground should be tested prior to putting full weight on it.

INSECT REPELLANT

Non-aerosol insect repellant is suggested for use to reduce the likelihood of mosquitos and ticks. Aerosol insect repellants are extremely flammable and dangerous. Insect netting and support poles should be brought to camp with you. A supply of netting will be available for sale at the Trading Post.

Page 28- General Policies

CAMP POLICIES

MOTOR VEHICLES

In the interest of safety, and to limit wear and tear on camp service roads:

-All vehicles must be properly licensed and insured.

-All drivers must have a valid license

-Vehicles cannot be driven to campsites or around camp.

-Special arrangements can be made for handicapped individuals and for transporting heavy troop equipment.

-All vehicles must remain parked in the main parking lot.

-All wheeled sleeping/camping type vehicles are restricted from use as housing.
-Absolutely no passengers may be transported in any location in a vehicle that does not have a seat belt installed by the manufacturer for the purpose of passenger safety.

Del Mar Va Council is not responsible for damage to vehicles parked in camp.

TOBACCO PRODUCTS

Smoking is prohibited in camp, except in designated areas. Designated areas are currently outdoors, without youth present. Leaders should not permit smoking or tobacco use by Scouts at any time. All buildings and tents are NON-SMOKING at all times. Please note that vaporizers and e-cigarettes have been added to the national BSA Policy regarding smoking.

PROHIBITED ITEMS

Certain items are expressly prohibited in camp, with a zero-tolerance policy for violations.

These items include but are not limited to alcoholic beverages, fireworks, firearms, pets, sheath knives, drugs, and chainsaws.

STANDARDS FOR PRIVACY

Male and female participants are required to have separate sleeping facilities (e.g. a separate room or tent). No youth may stay in the tent of an adult other than their parent or guardian. Legally married couples may share the same quarters, provided that separate, private quarters are available. Adult leadership needs to respect the privacy of youth members in situations such as changing into swimsuits and taking showers and intrude only to the extent that health and safety may require. Leaders must also protect their own privacy in similar situations.

Page 29- General Policies



Our massive dining hall typically seats 420 staff and campers. We believe that there will be some type of limiting restriction to how many people can eat in the dining hall at once in 2021. The facility is surrounded by screened in windows and is well ventilated.

All meals will be served in a cafeteria style. Campers will walk through a socially distanced line to get their personal tray of food.

In all likelihood, a rotating schedule will be utilized so that units take turns eating in the dining hall and in their own campsites.

COMMISSARY

Expendable items such as trash bags, toilet paper, cleaning supplies, and ice are available at the Commissary during posted hours at no cost. If your unit is in need of something outside of the posted hours, speak to a member of the Trading Post Staff and they will be happy to assist!

The Commissary is located in the same building as the Trading Post and First Aid Lodge.

Page 30- Dining & Commissary

HEALTH & SAFETY





HEALTH LODGE

A Health Officer is available at camp 24/7. The Health Officer can handle most minor illness or injuries. ALL illness and injuries must be brought to the attention of the Health Lodge as soon as detected. If further medical attention is required, Scouts and adults will be seen by the camp physician or taken to a local Healthcare Facility.

MEDICATIONS

In accordance with BSA standards, Units currently have two options when it comes to handling medications:

- 1. All medications are turned in to the Camp Health Lodge. Our Health Officer will supervise and log the distribution of medications. Unit Leaders are only responsible for getting Scouts to the Health Lodge when required.
- 2. All medications are stored by a Unit Health Officer in a secure device in the campsite. The Unit Health Officer must supervise and log the distribution of all medications. Copies of the log must be turned in to the Camp Health Officer at the end of the camp session.

MEDICAL EXPENSES

If offsite medical care is required, it is the responsibility of the unit leader to process all charges for medical care through the unit's insurance policy, to have the expenses paid by the unit leader, or have the expenses billed directly to the patient's family.

Page 31- Health & Safety

HEALTH & SAFETY

DAILY PERSONAL INSPECTIONS

It is the responsibility of the unit leader to determine, by observation and questioning, the health of each camper, every morning before breakfast. Send any campers with problems to the Health Lodge immediately.

This daily responsibility will now require unit leaders to take the temperature of all unit members and record it on a log. These logs must be made available to the camp medical team upon request and copies will be submitted to the Health Officer at the end of the camp session. **Units will need to provide their own reliable, infrared thermometer for use.**

DAILY SHOWERS

Personal cleanliness is a factor in the prevention of illness. There simply is no substitute for soap and hot water. Hot showers are located near each campsite. Leaders should ensure that campers are staying clean. Showers should be taken daily, and Scouts should do a personal tick inspection.





Page 32- Health & Safety

TEXT ALERT SYSTEM

In order to broadcast alert messages to leaders and Scouts quickly, Henson Scout Reservation contracts with a web-based text messaging service.

All Scouts and leaders are encouraged to join the text message alert system. Specific instructions for joining will be given to your unit upon arrival. There is no limit to the number of people who may join the text alert system.

Message Items May Include: Weather Alerts, Program Alerts, Reminders

Most importantly, any time the camp emergency siren sounds, a text message will be sent that corresponds with the siren. Directions for next steps, or reference to the Emergency Procedures will be included, as necessary.

ACCIDENT OR ILLNESS

In the event of serious accident or illness, the following procedure is to be followed:

- · If additional assistance is required before transporting, or if emergency transportation is needed, call an ambulance. Phone numbers are posted at all phones.
- · Administer first aid within the limits of your qualifications. Send for the Camp Health Officer or for any additional help that may be available in camp.
- If the injury/illness is of a less serious nature, have the unit transport the individual to the hospital or doctor. Two adults must accompany the individual.
- · Instruct the accompanying adults to report back to camp headquarters on the extent of the problem. Remind them that all expenses are the responsibility of the individual or unit.
- Completely fill out a Report of Incident recording all information required and file it with the Camp Director.

IN CASE OF FATALITY

Immediately inform the Camp Director. Contact the Scout Executive in the case of his absence. Have all available information requested on the Report of Incident Form.

Do not discuss the incident with anyone other than the Camp Director or Scout Executive. The Council Scout Executive or his designee will release all media information.

Page 33- Emergency Procedures

FIRE, EARTHQUAKE, OR OTHER NATURAL DISASTER

Immediately upon learning that there is a fire or other incident in camp, the following procedure should be followed:

- Notify the Camp Director, Camp Ranger, or Member of Camp Staff
- The camp siren will be sounded for three minutes for all campers to return to their campsites. The Camp Director or Camp Ranger will direct firefighting efforts until relieved by the fire department.
- The Program Director will remain at headquarters and all other staff members will report to the fire scene to work as directed by the Camp Director or Camp Ranger

UNITS WILL DO THE FOLLOWING:

- · Once all are present and accounted for, send a pair of runners to headquarters to report and receive instructions
- · Units should prepare to evacuate camp. Units should remain in their campsites until they are issued further instructions.

LOST PERSON

Whenever a camper is reported missing, the following procedure is followed:

- · Notify the Camp Director or Camp Ranger who will take charge.
- · Have all members of the unit from which the person is missing report to their campsite.
- · Check with the unit leadership to determine where the person was last seen. Thoroughly check all tents, cabins, bunks, and latrines. Check the Waterfront areas. Are

Thoroughly check all tents, cabins, bunks, and latrines. Check the Waterfront areas. Are there any boats missing?

- · If the person is still missing, the Camp Director or Camp Ranger will notify the Director of Support Services or the Scout Executive. Institute a search of the camp roads and trails, using the Camp Ranger, Camp Staff, and any available leaders over the age of 18 years old who are thoroughly familiar with the camp. Search the camp using a line-abreast pattern and by areas as determined on a map. Campers may be used for this, but only in daylight, and only when two adults supervise each group of campers. Search one area at a time, from one side to the other, and then move on to the next area.
- · If, at this point, the camper has still not been located, the Camp Director or Ranger will request the assistance of the Maryland State Police. Assist the police as requested and follow their directions exactly. Refer the news media to the Director of Support Services or his designee. Completely fill out a Report of Incident Form.

Page 34- Emergency Procedures

SEVERE STORM

In the event of an impending severe storm, the following procedure will be followed:

If forecasts indicate the advisability, and sufficient time is available, the camp is to be evacuated in an orderly fashion. This will require a minimum of thirty minutes advance notice, and preferably an hour. The Camp Director or Camp Ranger will consult with the Director of Support Services before ordering an evacuation. If time will not allow an evacuation, proceed as follows:

o Have all units check to be certain that all campers are present and accounted for.
o Instruct all campers to secure their personal gear under their bunks.
o Secure all unit gear.

o All units will report to the Dining Hall

LOST BATHER

The Lost Bather procedure is similar to the Lost Person Procedure in that the same alarm will be used and the staff will report to headquarters.

The following procedure will be initiated when it has been determined a boater or swimmer is missing:

- · The Aquatics Staff calls out the Scout's name to see if he answers.
- · If no answer, the Aquatics Staff determines where the Scout was last seen.
- The area is quickly scanned. If the Scout is still missing, the Aquatics Staff sends all Scouts back to their unit site.
- The Aquatics Director is notified. He will assign a staff member to go to the missing Scout's campsite and verify their camper inventory.
- The Camp Director is notified. As the above occurs, the Aquatics Staff organizes and begins a water search.
 - The general camp alarm will sound.
 - · All staff members report to headquarters by the nearest phone.
 - · All Scouts return to their campsite
 - Staff will report as requested at their call
- · The Camp Director will notify EMS and command all other aspects of the search.
- The Director of Support Services will be notified. All media requests will be referred to the Director of Support Services or his designee.



Page 35- Emergency Procedures

VIOLENT INTRUDER

These procedures may be called for in the following instances:

- 1) Intruder/ Violent Intruder Warning The threat is outside of the reservation. The Camp/ Camp Director has been notified of a potential threat outside of the reservation.
- 2) Intruder/Violent intruder On Premise- The threat/intruder is inside the reservation.

Anyone involved in an active shooter situation should employ the following strategy in the order presented:

RUN, HIDE, RESIST

RUN – When a violent intruder is in your vicinity, evacuate the area:

- If there is an escape path, attempt to evacuate, move away from threat.
 - o Have an escape route and plan in mind
 - o Run in small groups toward opposite/safe direction
 - o Spread out in pairs (use the buddy system)
 - o Run between trees/objects
 - o Upon arriving at a designated rally point off site, remain there
 - Evacuate whether others agree to or not.
 - Leave your belongings behind.
- Help others escape if possible. Do not attempt to move wounded people
 - Prevent others from entering the active area.
 - Rally at the designated rally point (identified below under "Rally Points")
 - · Call 911 if cellphone signal available, let them know the location of rally point site
 - · Be prepared to remain at rally point location for hours.

HIDE – If an evacuation is not possible,

find a place to hide where the active shooter is less likely to find you:

- · Your hiding place should:
- o Be out of the active shooter's view
- o Provide protection if shots are fired in your direction
 - (i.e., an office with a closed and locked door)
- o Not trap you or restrict your options for movement
 - Seek shelter in any safe building nearby
 - Lock and/or blockade the door.
- Silence your cell phone/radio communication. Turn off any source of noise.
 - · Hide behind or under large objects and stay low to the floor
 - · Remain very quiet.



Page 36- Emergency Procedures

VIOLENT INTRUDER CONTINUED

RESIST – As a last resort, and only if your life is in danger, attempt to disrupt and/or incapacitate the active shooter

by:

- Acting as aggressively as possible against him/her
 - · Yelling
 - · Throwing items and improvising weapons.
 - · Committing to your actions.
- **9-1-1** If you are in a safe location having fled the scene or are safely hidden AND can call the authorities without attracting the shooters attention:
 - Remain calm
 - · Dial 911, if possible, to alert police to the active shooter's location
 - If you cannot speak, leave the line open and allow the dispatcher to listen

Information to provide to the 911 operator and law enforcement upon arrival if requested:

- · Location of the active shooter
- Number of shooters, if more than one
 - Physical description of shooter(s)
- Number and type of weapons held by the shooter(s)
 - · Number of potential victims at the location

Rally Point Location(s):

Rifle Range- In the event that a situation takes place, all people in the activities field area should report to the Rifle Range to take shelter.

Lasher Activities Building (Nature Lodge)- Anyone in the vicinity of the Activities Building should rally behind the building.

Yurt Village- Anyone in the Dining Hall/Admin area of camp should rally behind the Yurts.

Staging Area for parents

In the event of an emergency, parents will be asked to respond to a staging area LOCATED OFF SITE. The reason for this is to allow emergency response personnel access to the site without any interruption.

Main Parking Lot and facilities at the Sharptown Carnival Grounds-GPS Location: 405 Joe Morgan Rd, Sharptown, MD 21861



Page 37- Emergency
Procedures

ALLEGATIONS OF/SUSPECTED CHILD ABUSE

- Suspected bullying or abuse must be reported as soon as it is suspected. Failure to do so may result in criminal or civil penalties. No state requires that you have proof that abuse has occurred prior to making the report, only that it is suspected.
 - · Call 1-844-SCOUTS1 to report the situation.
 - All reports must be immediately reported to the Camp Director. Initial reports may be oral, but any oral report must be documented in writing at the earliest possible time.
 - · In cases involving allegations of sexual abuse against an individual, the Scout Executive of the council in which the alleged abuser resides is also responsible for implementing proper procedures.

EMERGENCY CONTACTS

Address: 5700 Nanticoke Rd. Rhodesdale, MD 21659

In an emergency: Dial 9-1-1

Please inform the Camp Health Officer of emergency prior to calling 9-1-1

Camp Director- Ryan Teat: (410) 829-3024

Camp Ranger- Craig Richards: (443) 523-2887

Dir. of Support Services- Bill Mischke: (302) 531-6304

Scout Executive- Robert Nakagawa: (808) 463-7755



Page 38- Emergency Procedures & Contacts

ONLINE SUPPORT

DOUBLEKNOT WWW.DMVC.ORG

Uses:

Reservations Program Registration (Merit Badges) Steps:

- 1) Visit www.dmvc.org
- 2) Click on the Site Log-In tab EVERY TIME!
- 3) Check out the online tutorial guide for Merit Badge Enrollment and How to Adjust Your Account.

SQUARE MARKET ONLINE TRADING POST

https://squareup.com/store/henson-scout-reservation

A unit leader can place an order for custom t-shirts using the online store link above. Additionally, select items from our Trading Post are available to order online at anytime by anyone!



Henson Scout Reservation

Family Fact Sheet

Arrival: Each unit will be assigned an arrival time. Assigned check-in times will be

between 1:00 PM and 3:00 PM on Sunday. See your troop's Camping

Coordinator for your unit's arrival time. Provisional Campers should arrive at

2:00 PM.

Departure: The Closing Ceremony will end at approximately 10:00 AM on Saturday.

Closing ceremonies include a final parade and awards. This is a great time

for pictures!

Medicals: Every Scout, leader, and parent participating in camp must have turned in a

COPY of the appropriate medical form to their Camping Coordinator. <u>This</u> <u>form will not be returned.</u> See your Camping Coordinator for full details of this policy. Be sure to pack any medicines near the top of gear, as they must

be secured upon arrival at camp.

Mail: Scouts love to get mail from family and friends. The mailing address is:

Henson Scout Reservation

Scout's Name

Campsite or Troop # 5700 Nanticoke Rd

Seaford, DE 19973-6079

Phone: For incoming EMERGENCY calls only, the camp phone number is (410) 202-

0053. A call back number must be left so the recipient can return the call. Email may be sent to ryanteat@dmvc.org. Be sure to know your troop's

policy regarding phone use by Scouts.

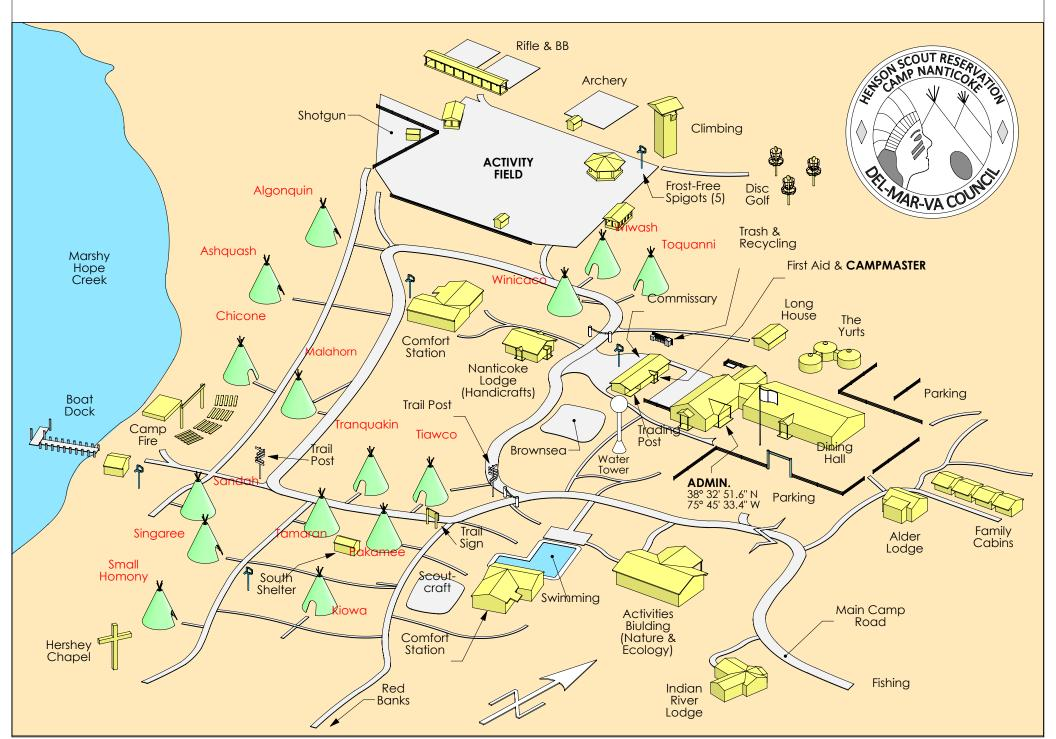
Refunds: Eligible refund requests must be received in writing at least 2 weeks prior to your

camp date.

There will be no refunds on cancellations within 2 weeks of camp date, except for medical reasons. Medical refund requests must include a doctor's note. The \$50 non-refundable Scout deposit will be retained in all cases. Due to additional contractual obligations, after June 1, the non-refundable amount increases to \$100 per Scout. Written refund requests must be received by the Outdoor Adventures team on or before Sept 1.

Henson Scout Reservation 5700 Nanticoke Rd. Rhodesdale, MD 21659 Phone 410-202-0053 hsr@dmvc.org www.delmarvacouncil.org

Richard A. Henson Scout Reservation Camp Nanticoke ~ Campsite Map ~



What to Bring to Camp

Henson Scout Reservation

Personal Camping Gear		
Medications	Jeans/long pants	
Pack or Suitcase	Shorts	
Summer Sleeping Bag	Extra T-Shirts	
Sweater or Sweatshirt	tExtra Underwear	
Poncho or Raingear	Swimsuit & Towel	
Sneakers for Boating	Flashlight with Batteries	
Uniform	Sturdy shoes or hiking boots	
Laundry bag	Insect Repellant	
Sunscreen		
Hygiene Kit Containing		
Soap in a box	Comb	
Toothbrush/toothpaste	Bath towel & washcloth	
	Other personal articles	
Optional Items		
Watch	Canteen or Water Bottle	
Notebook & Pen	Spending Money	
Camera	Pillow	
Bible, Testament, or Prayer Book	Scout Handbook	
	Insect Netting and Pole	
PROHIBITED IN CAMP: Alcoholic		
Beverages, Fireworks, Firearms and Airguns, Pets, Chainsaws,	Optional Patrol Gear	
Sheath	First Aid Kit	
Knives, Illegal or Unlabeled Drugs	Battery Powered Lantern	
	Ice Chest	
	Patrol Flag	
	Insulated Drink Cooler	
	Program Materials and Supplies	
	We suggest each item of clothing and equipment be	
	labeled with the camper's name and troop number. This	
	will be helpful in returning lost items.	

Troop Swim Classification Roster

Troop # Date of Test:

#	Full Name(Please Print)	Non-Swimmer	Beginner	Swimmer
1				
2				
3				
4				
5				
6				
7				
8				
9				
10				
11				
12				
13				
14				
15				
16				
17				
18				
19				
20				
Nan	ne of Person Conducting T	est		
Print	Name	Signature		
Unit	Leader			
Print	Name	Signature		

(Photocopies of the credentials of the person conducting the test must be attached.)

Henson Scout Reservation

Permission to Use the Internet

I, hereby give permission to my Scout, while at Henson Scout Reservation during Scouts BSA Summer Camp. following Internet Safety Guidelines with my Scout prior to his attendance at	I have reviewed the
(From <u>Guide to Safe Scouting</u> , November 24, 2014)	
When you are online, you are in a public place, among thousands of people the same time. Follow these personal protection rules and you will have fun:	
Keep online conversations with strangers to public places, not in email. Do not give anyone online your real last name, phone numbers at home or workplaces, or the name or location of your school or home address unless by permission first. Never give your password to anyone but a parent or other a lf someone sends or shows you email with sayings that make you feel uncor instincts. You are probably right to be wary. Do not respond. Tell a parent will somebody tells you to keep what's going on between the two of you secret, Be careful to whom you talk. Anyone who starts talking about subjects that muncomfortable is probably an adult posing as a kid. Pay attention if someone tells you things that don't fit together. One time and she is 12, and another time will say he or she is 14. That is a warning that the may be an adult posing as a kid. Unless you talk to a parent about it first, never talk to anybody by phone if you only online. If someone asks you to call—even if it's collect or a toll-free, 800 warning. That person can get your phone number this way, either from a pholin. Never agree to meet someone you have met only online at any place off-line. Watch out if someone online starts talking about hacking, or breaking into off companies' computer systems; phreaking (the "ph" sounds like an "f"), the ille services or cellular phones; or viruses (online programs that destroy or dama people download these onto their computers). Promise your parent or an adult family member and yourself that you will how much time you are allowed to spend online and what you do and where online.	you have your parents' dult in your family. Infortable, trust your nat happened. Itell a parent. Inake you feel Inake your parents' Inake your family. Inake your feel Inake your family. Inake your feel Inake your fee
Parent Signature:Date	:
Scout Signature:Date	::

Henson Scout Reservation, DMVC

Scouting Pistol Safety and Marksmanship Program Participation and Hold-Harmless Agreement

Henson Scout Reservation, Del-Mar-Va Council is conducting a Scouting Pistol Safety and Marksmanship program. Scouts will be instructed how to handle, maintain, and shoot a pistol safely and be provided instruction to increase their marksmanship skills. Scouts will have classroom instruction and range instruction in which they will fire a pistol under the supervision of a trained Range Safety Officer and NRA certified pistol instructor. Scouts will be required to wear eye protection and ear protection at all times while on the range. Scouts are expected to abide by all safety rules and the instructions of the Range Safety Officer(s) and pistol instructor(s).

I, the undersigned, give my child,	, permission to participate in
this program. I understand that participation in the activity involves a cer	tain degree of risk. I have
carefully considered the risk involved and have given consent for my child	d to participate in the activity. I
understand that participation in the activity is entirely voluntary and requ	uires participants to abide by
the rules and standards of conduct. I release the Boy Scouts of America, t	the local council, the activity
coordinators, and all employees, volunteers, related parties, or other org	anizations associated with the
activity from any and all claims or liability arising out of this participation	. For safety, my child and I
agree that he/she will do the following or he/she will be removed from the	ne program. I understand that
any additional cost associated with participation in this program will not	be refunded if my child is
removed due to behavioral problems.	

- 1. Complete the FIRST Steps class taught at Henson Scout Reservation.
- 2. Wear all safety gear at all times while on the range.
- 3. Follow all safety rules provided in the training class.
- 4. Follow the instructions of the Range Safety Officer(s) and pistol instructor(s).
- 5. Do not handle any pistols until instructed to do so by the pistol instructor(s).
- 6. Follow the instructions of the Range Safety Officer(s) at all times.
- 7. Is 14 years of age as of the start of the class and will be in full compliance with all local, state, and federal guidelines, including age restrictions and original equipment manufacturer standards.

Participant signature		Date:
Parent/guardian signature		Date:
Parent/guardian printed name _		Date:
Home phone	Cell	Date:



Frequently Asked Questions 2021

- **1. How will our unit know when to arrive at camp?** Your point of contact for the unit will be called by our Camp Commissioner or Clerk about a week prior to your arrival to give you a check-in time. All check-in times are between 1p.m. and 3p.m. on Sunday.
- **2.** Do medical forms have to be mailed in prior to camp? NO! In fact, we are asking that you do not mail in your medical forms. Please make sure that you have **COPIES** of everyone's medical forms upon arrival. Do not turn in originals because you will not get them back.
- **3. Does our unit have to do a pre-camp swim test?** Completing a pre-camp swim test will expedite your check-in process on Sunday, but it is not required. If a pre-camp swim test is done, the unit must provide a copy of the roster and the credentials of the administering lifeguard. Our Aquatics staff reserves the right to re-test any camper as they see necessary.
- **4.** Do scouts wishing to participate in Eagle Base Camp merit badges need to register in any special manner? No, scouts who want to take merit badges at Eagle Base Camp are registered for those badges in the same manner as any scout taking any merit badge.
- **5.** What programs in camp have age restrictions? There is a distinct difference between age restrictions and age recommendations. Age restrictions are non-negotiable and all participants must meet the age requirement prior to their week in camp. Age recommendations are in place to ensure the success of scouts in the given program, but ultimately the participation of a scout in this program is left up to the Scoutmaster. Age recommendations are based on a scouts intellectual and physical ability by a certain age which can vary.

Program	Age Restriction	
BSA Pistol Program	14 and up	
Climbing Merit Badge	13 and up	
Program	Age Recommendation	
Eagle Base Camp Badges	13 and up	
Shotgun Merit Badge	13 and up	
Watersports Merit Badge	13 and up	
Welding Merit Badge	13 and up	
Metalworking Merit Badge	13 and up	

- **6. Do Brownsea Scouts (1**st year campers) need to be registered for any merit badges? No. The only program you need to register Brownsea Scouts for is Brownsea. They will automatically by assigned to Nature and Swimming Merit Badges. Your unit will be notified if the scouts are in morning or afternoon Brownsea at the opening Leaders Meeting upon arrival in camp.
- **7.** Is there any additional cost for certain programs in camp? Absolutely no! The fee that scouts and adults pay to attend camp is ALL INCLUSIVE. There is no charge for participating in any merit badges or programs. This includes adult leaders also.
- **8.** How are the mosquitos and bugs during the summer? The bugs; i.e. mosquitos, are largely affected by environmental conditions and vary from week to week and summer to summer. However, in an effort to make everyone's stay more comfortable we have hired a private company that will be spraying the entirety of camp on a more regular basis than what the Health Department has done in the past.

2021 HSR Merit Badge Schedule

Area	1 st Period 8:45-	2 nd Period	3 rd Period	4 th Period	5 th Period
	10:00	10:15-11:30	1:45-3:00	3:15-4:30	4:30-5:30
Brownsea	Brownsea Training (scouts will have Brownsea all morning or all afternoon.)			Totin' Chip by appointment	
Pool	Lifesaving Swimming	Instructional Swim Swimming*	Instructional Swim Swimming*	Lifesaving Mile Swim BSA	Open Swim
Boatyard	Kayaking Canoeing	Kayaking Canoeing	Kayaking Motorboating	Canoeing Motorboating	Open Boating
		rsports	BSA Stand Up P	addle Boarding	
Shooting Sports	Rifle MB Open Rifle Open Shotgun Archery MB	Rifle MB Open Rifle Shotgun MB Open Archery	Rifle MB Open Rifle Shotgun MB Open Archery	Archery MB Pistol Program Open Shotgun	Open Rifle Open Shotgun Open Archery
Nature	Nature*	Nature/Anima I Science** Fish and Wildlife	Reptile and Amph. Study/Mammal Study** Weather	Nature*	Open Program Magic the Gathering Instruction
Ecology	Envi Sci Archaeology	Envi Sci	Forestry/ Soil and Water Conser.**	Chemistry	Open Program
Technology	Game Design	Electronics/Electricity		Digital Tech.	Drone Racing
Outdoor Skills	First Aid Pioneering	Camping Wilderness Survival	Camping Orienteering Emergency Prep./Searc h and Rescue**	First Aid Wilderness Survival	Knots, Lashing, Camp Gadgets, Firebuilding, Orienteering Course
Handicrafts	Leatherwork/ Basketry** Graphic Arts	Indian Lore Woodcarving	Pottery Graphic Arts	Art/Painting** Woodcarving	Open Crafts
Visual Arts	Moviemaking	Photography	Moviemaking	Animation	Open Filming
Climbing/Fit.	Climbing^	Climbing^	Level 1 Climbing Instructor (adults only)	Climbing^	Open Climbing
Eagle Base Camp	American Business CIT Nation	CIT Nation Personal Mgt.	CIT World Communication	CIT World Personal Mgt.	Cyber Chip
Blacksmithing	Metal	Metalworking Metalworking		vorking	Closed
Fishing	Fly Fishing	Fishing	Fly Fishing	Fishing	Open Fishing
Craftmanship	Welding	Welding	Welding	Welding	Closed

- *Brownsea Scouts will automatically be enrolled in class. Only open to Brownsea Scouts.
- **Scouts will earn TWO merit badges during single period.

New programs for Henson Scout Reservation being offered in 2021.

- ***Schedule is tentative and subject to slight adjustments. Units will be notified of any changes.
- ^ Age restriction. See Leader Guide.

2021 Henson Scout Reservation Merit Badges

American Business	Recommended for 3 rd year and older	<u>Preparation</u>	Other Information
海 舞	Located at		
V. Carter	Eagle Base		
	(Middle Yurt)		
Animation	Recommended for	Preparation	Other Information
	2 nd year and older		Will require short papers,
1	Located at		class discussions, and
	Handicrafts Lodge		presentations for completion.
400	(Nanticoke Lodge)		
Archaeology	Recommended for	<u>Preparation</u>	Other Information
A	2 nd year and older		
	Located at		
	Nature Lodge		
Avabani	(Lasher Activities Bldg.)	Duamanation	Oth an Information
Archery	Recommended for	Preparation	Other Information
	2 nd year and older	1c (research your state laws)	Minimum score required for
	Located at	state laws)	completion. Free shoot time
	Archery Range		may be needed to finish.
Art/Painting	Recommended for	Preparation	Other Information
	2 nd year and older		
	Located at		
	Handicrafts Lodge		
	(Nanticoke Lodge)		
Camping	Recommended for	Preparation	Other Information
	3 rd year and older	4b,5e, 8c, 8d, 9a,9b	
	Located at		
	Outdoor Skills		
	(Scoutcraft Area)		
Canoeing	Recommended for	Preparation	Other Information
PARTIE AND ADDRESS OF THE PARTIES AND ADDRESS OF	3 rd year and older		Must successfully pass the BSA
	Located at		Swim Test, offered at camp.
	Waterfront		(Blue Band) Bring boat shoes! No open-toed
			shoes allowed!

Chemistry	Recommended for 2 nd year and older	<u>Preparation</u>	Other Information
	Located at Nature Lodge (Lasher Activities Bldg.)		
Citizenship in the Nation	Recommended for 3 rd year and older Located at Eagle Base	Preparation 2a OR 2b OR 2c	Other Information
Citizenship in the World	(Middle Yurt) Recommended for 3 rd year and older	<u>Preparation</u>	Other Information
	Located at Eagle Base (Middle Yurt)		
Climbing	Required Age 13+ y.o. Located at Climbing Tower	<u>Preparation</u>	Other Information
Communication	Recommended for 3 rd year and older	Preparation 5,_8	Other Information
	<u>Located at</u> Eagle Base (Middle Yurt)	-	
Digital Technology	Recommended for 2 nd year and older Located at Technology Yurt (Rightmost Yurt)	<u>Preparation</u>	Other Information Bring evidence of your current, up-to-date BSA Cyberchip.
Electronics/Elect.	Recommended for 2 nd year and older Located at Technology Yurt (Rightmost Yurt)	<u>Preparation</u>	Other Information
E. Prep/Search & Rescue	Recommended for 3rd year and older Located at Outdoor Skills (Scoutcraft Area)	Preparation E. Prep. 1, 2c S.A.R 4, 5, 6A, 6B, 10	Other Information First-Aid Merit Badge must be completed to begin Emergency Preparedness.

Environmental Science	Recommended for	<u>Preparation</u>	Other Information
	3 rd year and older Located at		
	Nature Lodge		
	(Lasher Activities Bldg.)		
First Aid	Recommended for	<u>Preparation</u>	Other Information
	2 nd year and older	5	
	<u>Located at</u> Outdoor Skills		
	(Scoutcraft Area)		
Fish and Wildlife Management	Recommended for	Preparation	Other Information
A STATE OF THE PARTY OF THE PAR	2 nd year and older		
3->->	Located at		
	Nature Lodge		
Fig. 1. Sec.	(Lasher Activities Bldg.)	5	
Fishing	Recommended for 2 nd year and older	<u>Preparation</u>	Other Information
	Located at		
	Fishing Trolley		
35	(Outside Dining Hall)		
Fly Fishing	Recommended for	Preparation	Other Information
	2 nd year and older		
SC.	Located at		
The second second	Fishing Trolley		
	(Outside Dining Hall)		
Forestry/Soil and Water	Recommended for	<u>Preparation</u>	Other Information
	2 nd year and older		Good to have a notebook
	Located at		and something to write with.
	Nature Lodge (Lasher Activities Bldg.)		Bug spray and long pants also recommended.
Game Design	Recommended for	Preparation	Other Information
Cume Design	2 nd year and older	<u></u>	This is NOT a Merit Badge
	Located at		about video games. Please
	Technology Yurt		review the requirements
	(Rightmost Yurt)		before coming to camp.
Graphic Arts	Recommended for	<u>Preparation</u>	Other Information
AP USE	2 nd year and older		
	<u>Located at</u>		
10 Boss	Handicrafts Lodge (Nanticoke Lodge)		
Indian Lore	Recommended for	Preparation	Other Information
maian Lore	2 nd year and older	<u>i i cparation</u>	Other information
	Located at		
(CF)	Handicrafts Lodge		
The second secon	(Nanticoke Lodge)		

Instructional Swim	Recommended for	Preparation	Other Information
mstractional Swim	1 st year and older	reparation	This course aims to teach
(xx	Located at		Scouts how to confidently
	Pool		swim and complete the BSA
()			swim test.
Kayaking	Recommended for	Preparation	Other Information
Control of the Contro	2 nd year and older		Must successfully pass the BSA
AM 20 00	Located at		Swim Test, offered at camp.
	Waterfront		Bring boat shoes! No open-toed
			shoes allowed!
Leatherworking/Basketry	Recommended for	Preparation	Other Information
and the same of th	2 nd year and older		
	Located at		
Carried States	Handicrafts Lodge		
	(Nanticoke Lodge)		
Lifesaving	Recommended for	Preparation	Other Information
	2 nd year and older	Swimming MB	
	Located at		
	Pool		
Metalwork	Recommended for	Preparation	Other Information
2	3 rd year and older		Must have non-synthetic
(m)	<u>Located at</u>		long pants, long sleeved
	Blacksmithing		shirt, and boots.
The country of the co	Pavillion		
Mile Swim BSA	Recommended for	<u>Preparation</u>	Other Information
NE STO	3 rd year and older		Earn your BSA Mile Swim
(4.3)	<u>Located at</u>		award in this 5-day course.
	Pool		
Mataulantia	Danamara da de	Duana :: I'	Oub an Information
Motorboating	Recommended for 3 rd year and older	Preparation	Other Information Must successfully pass the BSA
	Located at	4a, 4b Bring your laws sheet	Swim Test, offered at camp.
	Waterfront	for your state.	Bring boat shoes! Must show
	vvaternont	ioi youi state.	proof of boater's license.
Moviemaking	Recommended for	Preparation	Other Information
	3 rd year and older		Personal digital cameras and
3200	Located at		video cameras are
	Handicrafts Lodge		encouraged to be used but
The second secon	(Nanticoke Lodge)		not required.
Nature/Animal Science	Recommended for	Preparation	Other Information
and the same	1 st year and older		Animal Science Requirement
	Located at		6 WILL be covered in class
	Nature Lodge		(Dairying Option)
	(Lasher Activities Bldg.)		

Nature	Recommended for	Preparation	Other Information
and the same	1 st year and older	<u>i i eparation</u>	Included in Brownsea
	Located at		Program.
	Nature Lodge		i rogram.
	(Lasher Activities Bldg.)		
Orienteering	Recommended for	Preparation	Other Information
**	2 nd year and older	·	
\$77	Located at		
(***)	Outdoor Skills		
	(Scoutcraft Area)		
Personal Management	Recommended for	Preparation	Other Information
	3 rd year and older	2, 8	Copy of budget and plan
	Located at	_, ~	from requirements 2 and 8
	Eagle Base		must be presented to
	(Middle Yurt)		counselor.
Photography	Recommended for	Preparation	Other Information
Photography	3 rd year and older	<u>Preparation</u> 1b	Bring proof of your current,
	Located at	IN	up-to-date BSA Cyberchip.
	Handicrafts Lodge		up-to-date BSA Cyberchip.
D: .	(Nanticoke Lodge)		
Pioneering	Recommended for	<u>Preparation</u>	Other Information
	2 nd year and older		
	Located at		
	Outdoor Skills		
	(Scoutcraft Area)		
Pistol Program BSA	Required Age	<u>Preparation</u>	Other Information
(in the second	14+ y.o.		Must have signed
	Located at		permission slip.
3	Rifle Range		
HSR			
Pottery	Recommended for	Preparation	Other Information
ALIAN TO LAND	2 nd year and older		
	Located at		
	Handicrafts Lodge		
(analysis)	(Nanticoke Lodge)		
Rep. & Am./Mammal	Recommended for	Preparation	Other Information
	2 nd year and older	Rep. & Am. 8	Good to have a notebook
200	<u>Located at</u>		and something to write
	Nature Lodge		with.
	(Lasher Activities Bldg.)		
Rifle Shooting	Recommended for	<u>Preparation</u>	Other Information
	2 nd year and older	1f	Bring a copy of your state's
(Alt	Located at		rifle shooting laws to the
-610 J	Rifle Range		first class session.
Control of the Contro			

Robotics	Recommended for 3rd year and older Located at Technology Yurt (Rightmost Yurt)	<u>Preparation</u>	Other Information
Shotgun Shooting	Recommended for 3 rd year and older Located at Shotgun Range	<u>Preparation</u> 1f	Other Information Bring a copy of your state's shotgun shooting laws to the first class session.
Stand-Up Paddleboarding	Recommended for 3 rd year and older Located at Waterfront	<u>Preparation</u>	Other Information Must successfully pass the BSA Swim Test, offered at camp. (Blue Band) Bring boat shoes! No open-toed shoes allowed!
Swimming	Recommended for 1 st year and older Located at Pool	<u>Preparation</u>	Other Information Must successfully pass the BSA Swim Test, offered at camp. (Blue Band)
Watersports	Recommended for 3 rd year and older Located at Waterfront	<u>Preparation</u>	Other Information Must successfully pass the BSA Swim Test, offered at camp. (Blue Band) Bring boat shoes! No opentoed shoes allowed!
Weather	Recommended for 3 rd year and older Located at Nature Lodge (Lasher Activities Bldg.)	<u>Preparation</u>	Other Information Will require a 5-minute speech written and delivered by the scout.
Welding	Recommended for 3 rd year and older Located at Fishing Trolley (Outside Dining Hall)	<u>Preparation</u> 7a	Other Information Research should be done prior to camp. Please bring long-sleeved shirts and long pants for this Merit Badge.
Wilderness Survival	Recommended for 3 rd year and older Located at Outdoor Skills (Scoutcraft Area)	<u>Preparation</u> 5	Other Information Challenging overnight experience required on Thursday night.
Woodcarving	Recommended for 2 nd year and older Located at Handicrafts Lodge (Nanticoke Lodge)	Preparation 2	Other Information Totin' Chip must be earned prior to camp